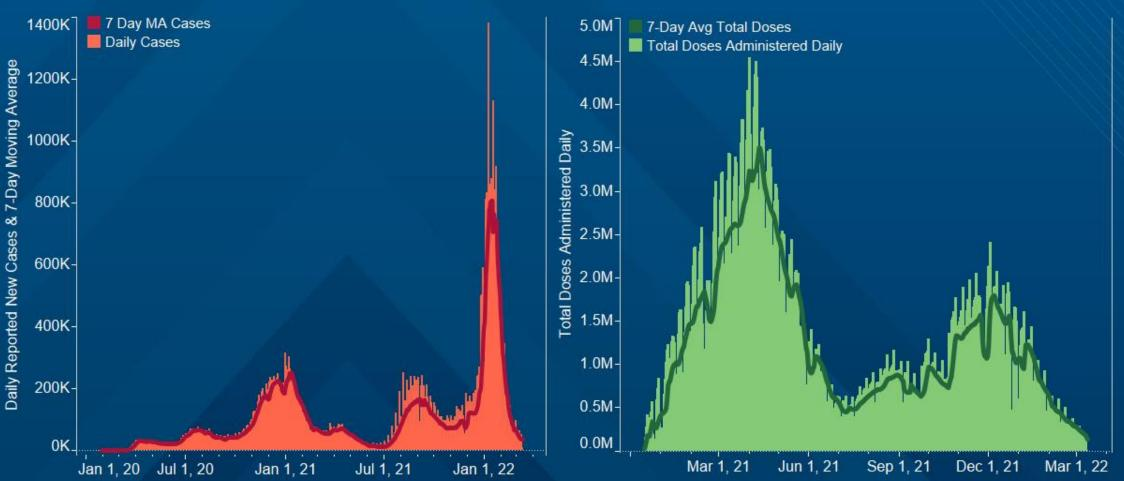
March 15, 2022

COX AUTOMOTIVE AUTO MARKET REPORT

Translating Data and Trends into Actionable Insights

FORWARD



COVID-19 DAILY CASE AND VACCINATION TRENDS

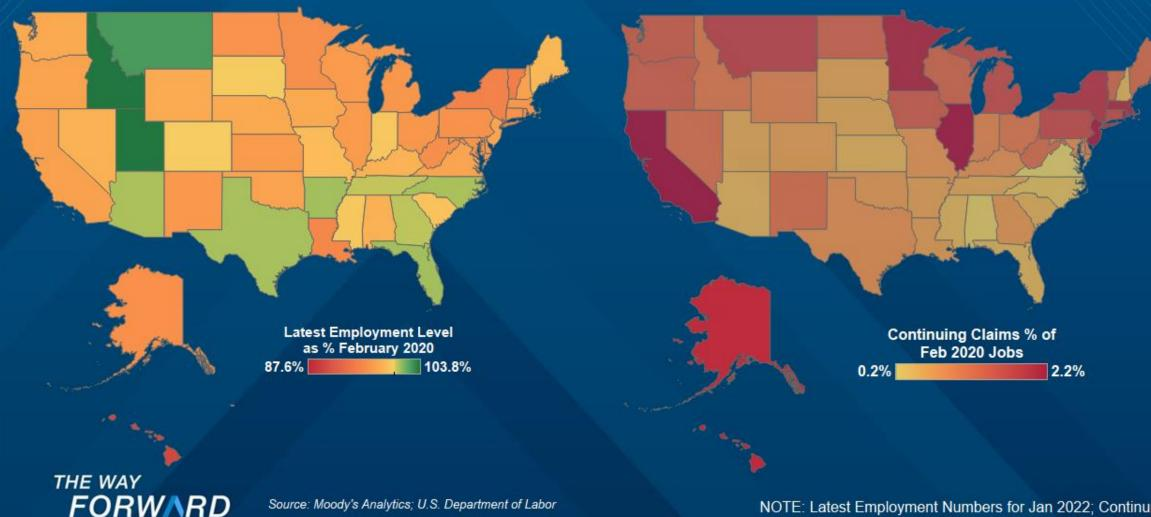
Source: Our World in Data

Driven by COX AUTOMOTIVE

FORWARD

THE WAY

CONTINUING CLAIMS AT 1.5 MILLION NATIONALLY



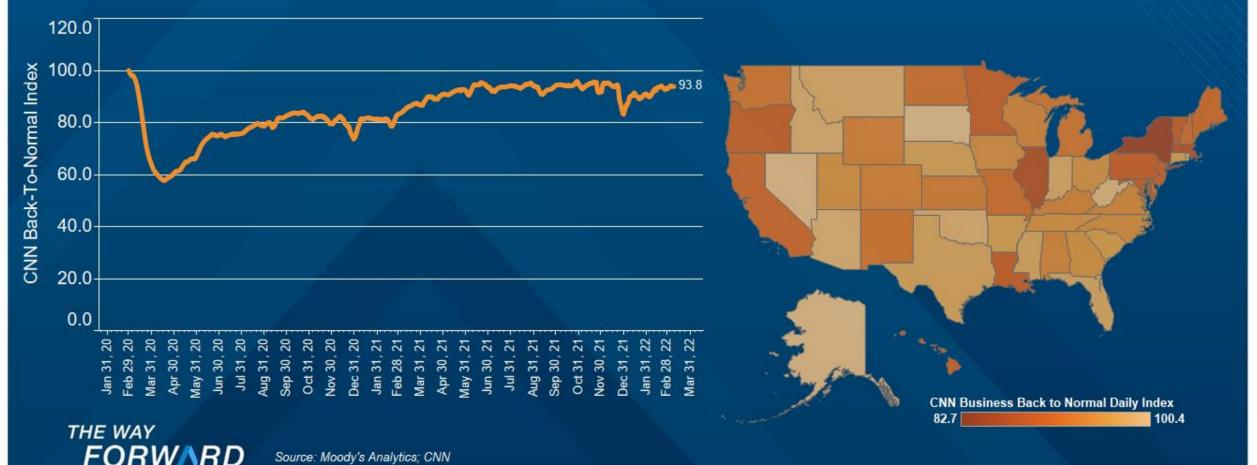
Source: Moody's Analytics; U.S. Department of Labor

NOTE: Latest Employment Numbers for Jan 2022; Continuing Claims Unemployment Data for Week Ending Feb 19

Driven by COX ALTOMOTIVE

ACTIVITY REBOUNDING FROM OMICRON WAVE

Moody's-CNN Business Back-To-Normal Index (February 29 = 100) Data as of January XX, 2022



Driven by COX AUTOMOTIVE

CONSUMER SENTIMENT TUMBLED LAST WEEK

Morning Consult's Index of Consumer Sentiment on Monday was down 18.2% y/y and down 29.6% since February 29, 2020



70

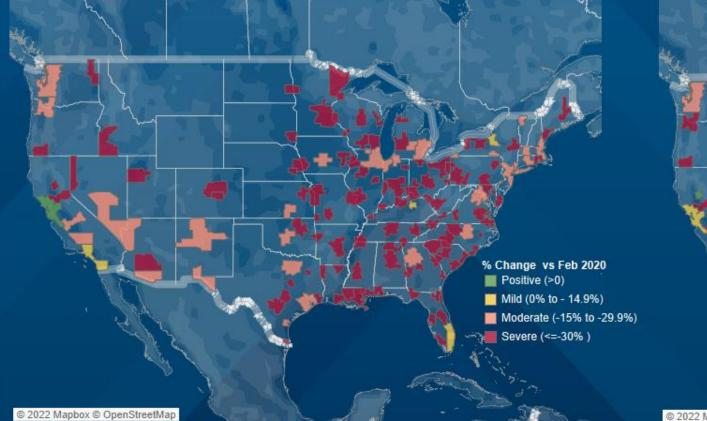
MORNING CONSULT

																			/ /															//				/ /										
00		1	1	1 1	1	1	1		1		1	1		1	1	1			1		1	1 1		1	1		1	I I	1	1	1	1	г т	1	1	1	1	1 1	1		1	1	1	1	1	1	1	
ΤН		/20 /A)	2/20	/20	5/20	/20	2/0/20 4/22/20	5/20/20	6/3/20	6/17/20		7/15/20	5 2	8/26/20	\sim	9/23/20	10/7/20 10/7/20	4/	18	2	/16/	12''	2 2	0/2	2/24/21	2	3/24/21	4/21/21 4/7/21	21	5/19/21	6/2/21	6/16/21	6/30/21	7/28/21	8/11/21	8/25/21	9/8/21	דס/ס/ 9/22/21	12/2	/3/21	11/17/21	1/21	15/	/29/2	1/26/22	2/9/22	2/23/22	3/9/22



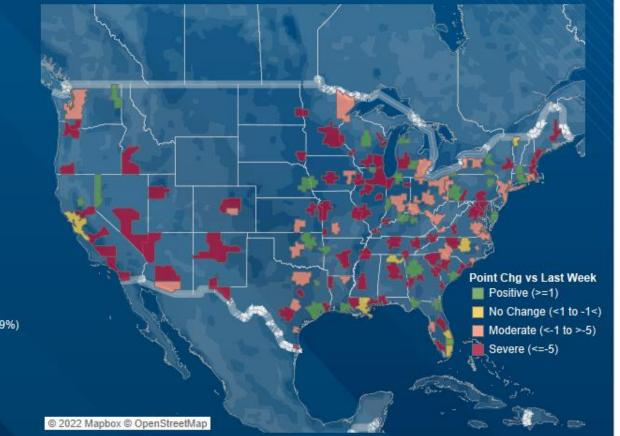
SENTIMENT SHIFTS ACROSS MARKETS

Since February 29, 2020



Source: Morning Consult

Since March 7, 2022



THE WAY FORWARD

RETAIL SALES ESTIMATES

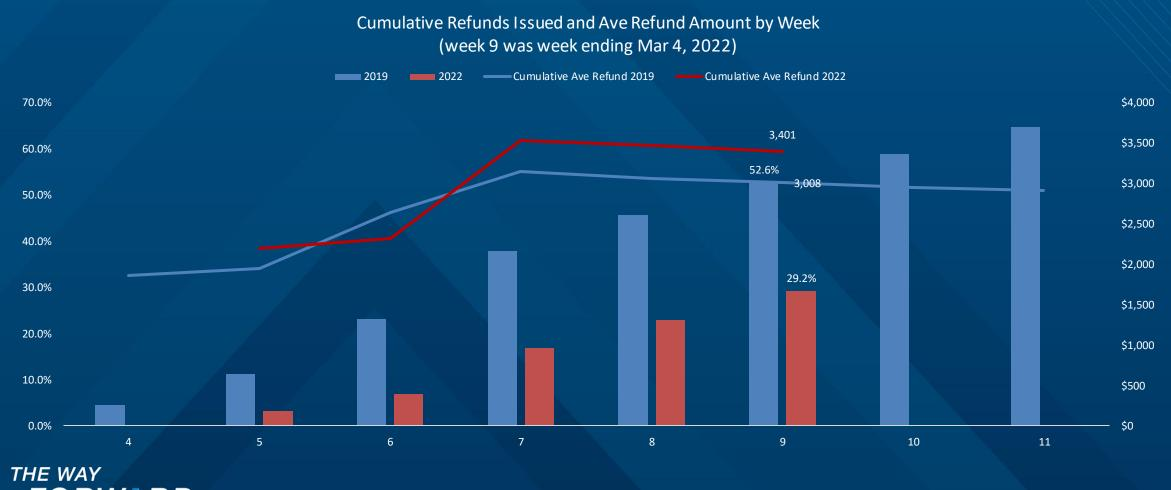
2022 and 2021 % Change vs. 2019 in Retail Sales by Week



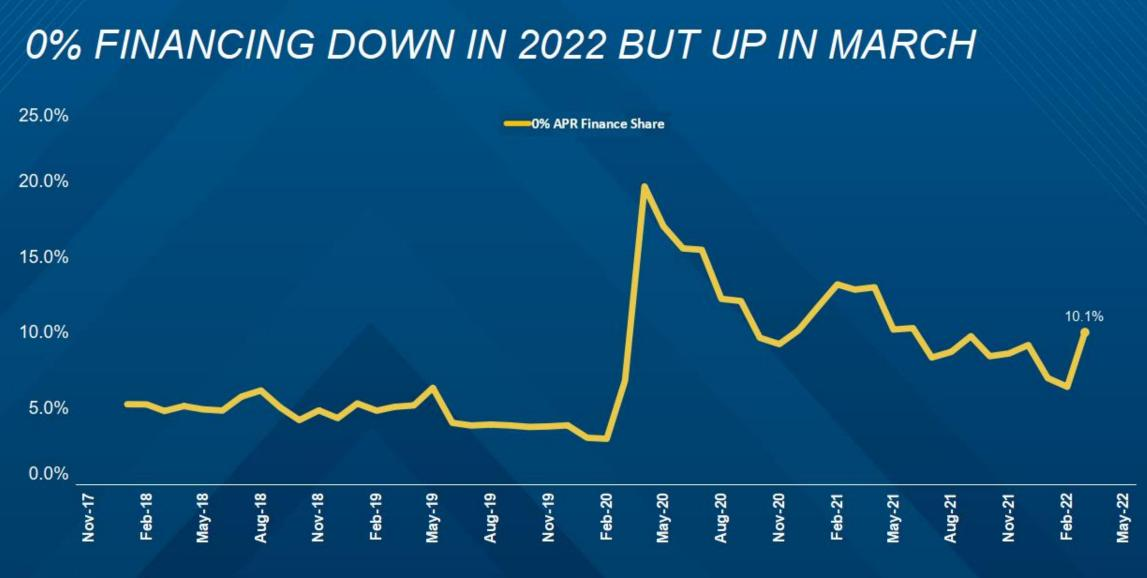
Driven by COX AUTOMOTIVE

Source: Cox Automotive

TAX REFUNDS BEHIND NORMAL TIMING BUT \$ UP





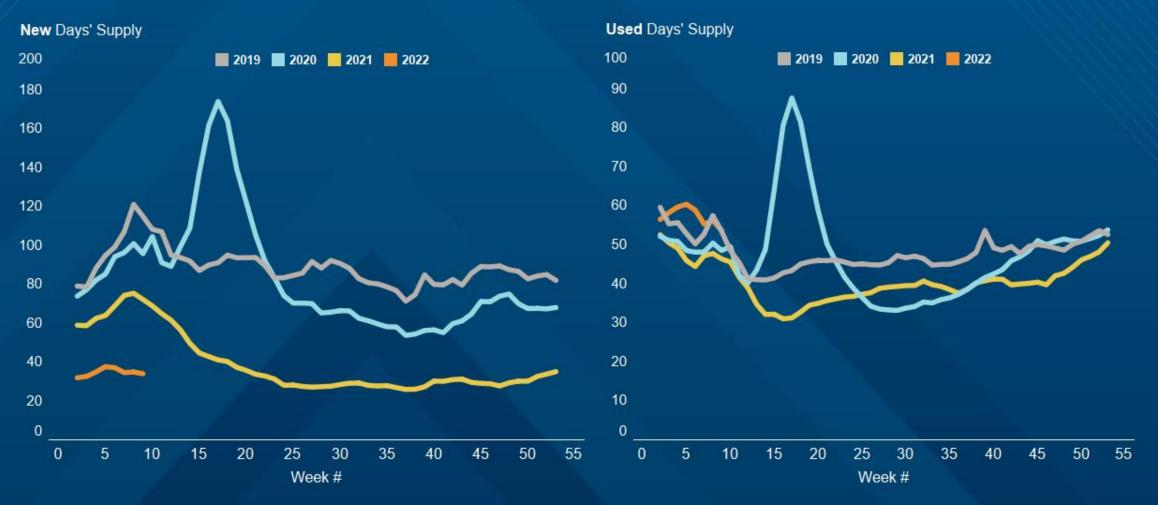




Source: Cox Automotive

Driven by COX AUTOMOTIVE

SUPPLY STARTING TO TIGHTEN AGAIN



THE WAY FORWARD

Source: vAuto

Driven by COX AUTOMOTIVE

USED PRICE DECLINES SLOWING

MY 2019 Retail and Wholesale Price Index



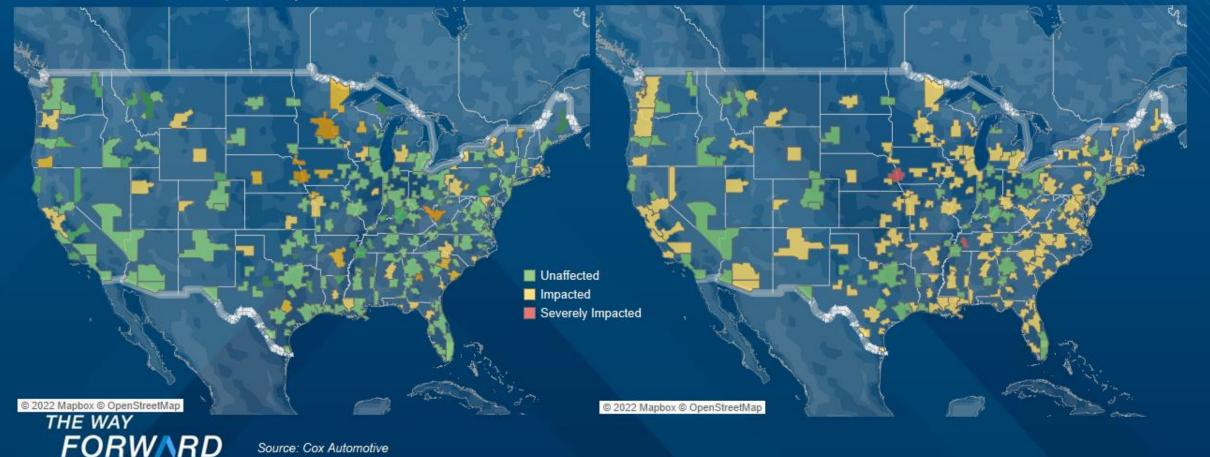


Source: Cox Automotive

SALES IMPACT VARIES BY DMA AS EVIDENCED BY UNIQUE CREDIT APPS

March 29, 2021 (vs same-week 2019)

March 12, 2022



Driven by COX ALTOMOTIVE

COX AUTOMOTIVE LEADING INDICATORS

- Shopping activity improving from February but down y/y:
 - Leads are up in March over February but remain down against last year on both Autotrader and Kelley Blue Book, and momentum improved last week
- Credit applications on Dealertrack strong in March but faded w/w:
 - Unique applications on same-store basis last week were down 20% y/y with a declining weekly trend
- Service trends on Xtime slowed last week:
 - Completed appointments last week were down 8% y/y



COX AUTOMOTIVE

Autotrader (1) (C) CLUTCH DEALER.COM Dealertrack \square Pickinson (2) F&I Express FYUSION (1) OMENET Kelley Blue Book (1) Manheim NEXTGEAR PICET (2) RideKleen VAUto VinSolutions (2) xtime