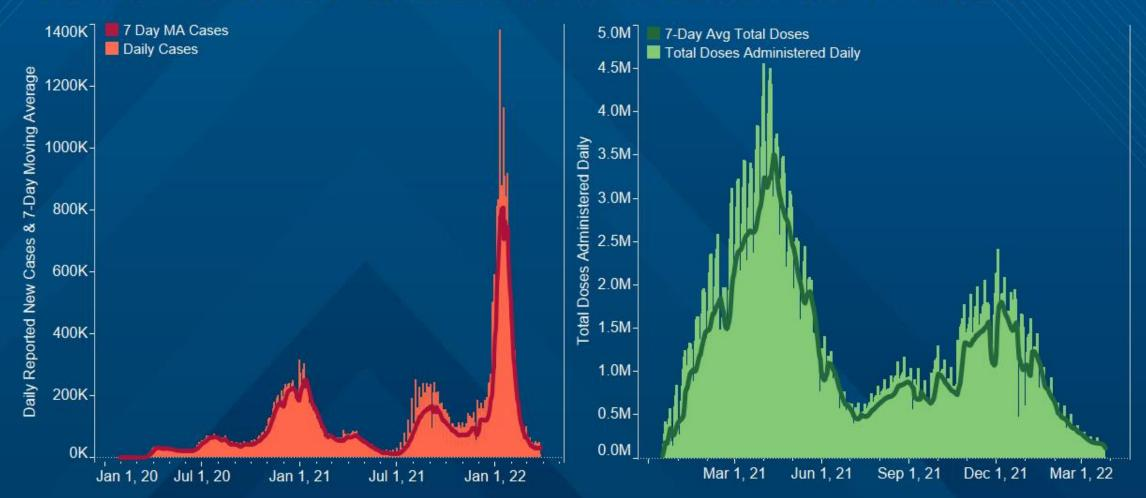
March 29, 2022

COX AUTOMOTIVE AUTO MARKET REPORT

Translating Data and Trends into Actionable Insights

FORWARD

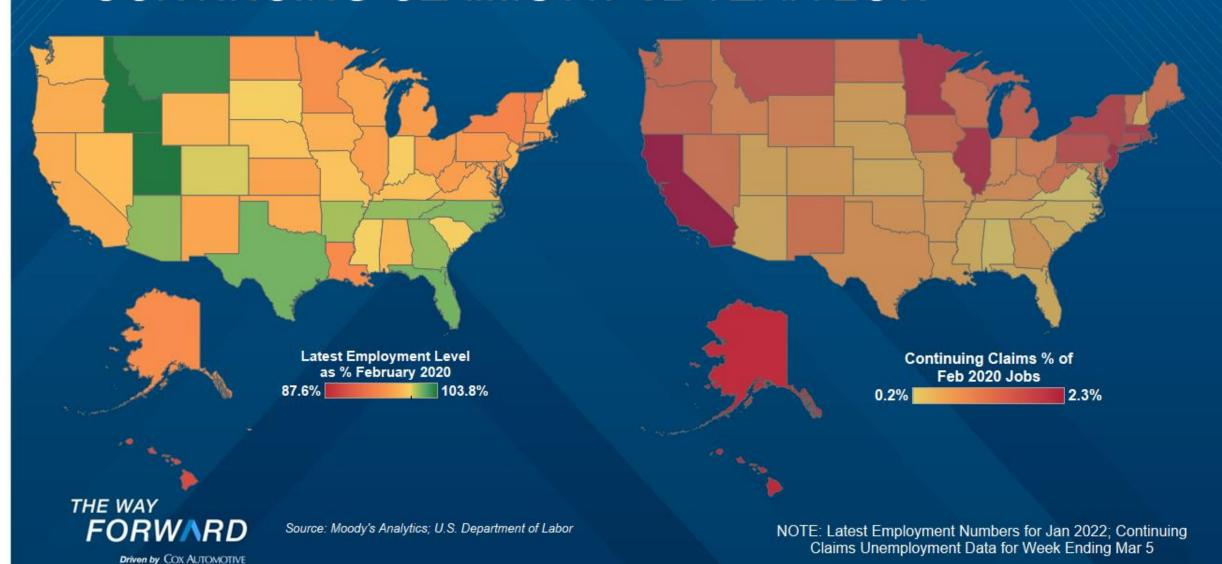
COVID-19 DAILY CASE AND VACCINATION TRENDS





Source: Our World in Data

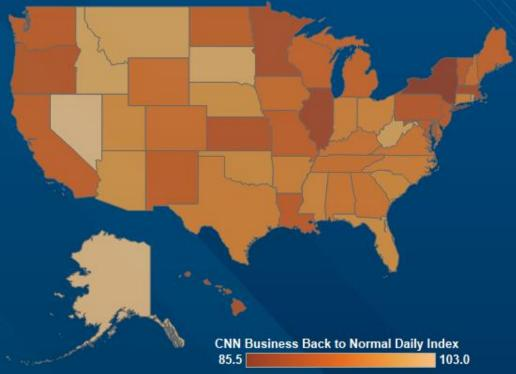
CONTINUING CLAIMS AT 52 YEAR LOW



ACTIVITY REBOUNDING FROM OMICRON WAVE

Moody's-CNN Business Back-To-Normal Index (February 29 = 100)
Data as of March 23, 2022







Source: Moody's Analytics; CNN

CONSUMER SENTIMENT UP AGAIN LAST WEEK

Morning Consult's Index of Consumer Sentiment on Monday was down 14.9% y/y and down 26.0% since February 29, 2020





10/20/21 10/6/21 9/22/21 9/8/21 7/1/20 6/17/20 6/3/20 5/20/20 5/6/20 4/22/20 4/8/20 3/25/20 9/9/20 8/26/20 8/12/20 7/29/20 11/4/20 10/21/20 10/7/20 3/24/21 3/10/21 2/24/21 6/2/21 5/19/21 5/5/21 6/16/21 8/11/21 7/28/21 7/14/21 6/30/21 11/18/20 12/30/20 9/23/20 12/2/20 1/13/21 1/27/21 2/10/21 4/7/21 4/21/21 8/25/21 12/16/20

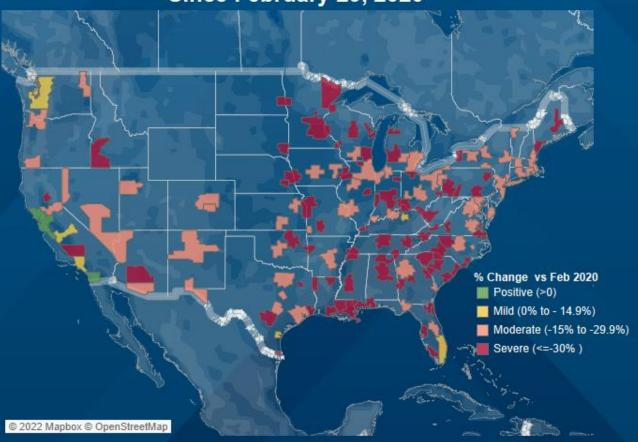
FORWARD

Driven by COX AUTOMOTIVE

70

SENTIMENT SHIFTS ACROSS MARKETS





Since March 21, 2022

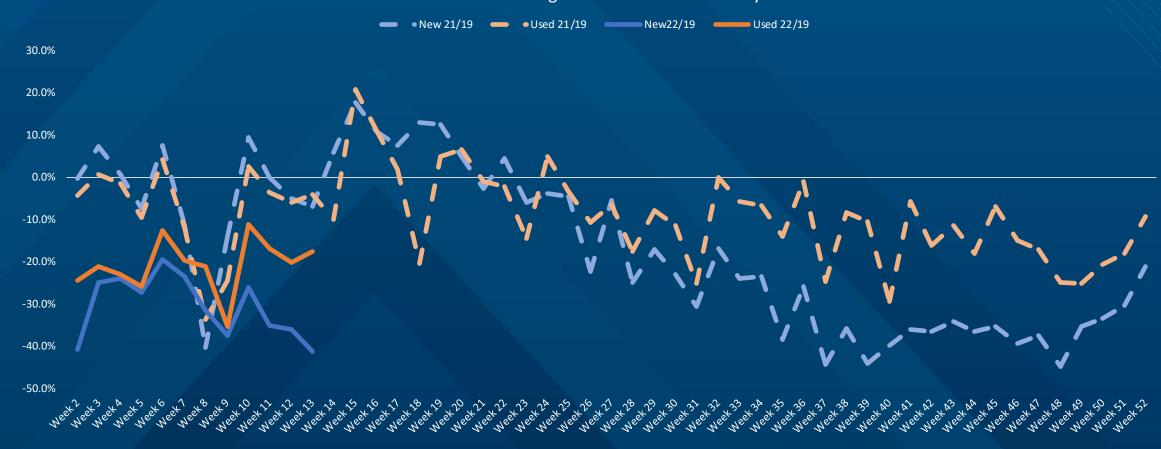




Source: Morning Consult

RETAIL SALES ESTIMATES

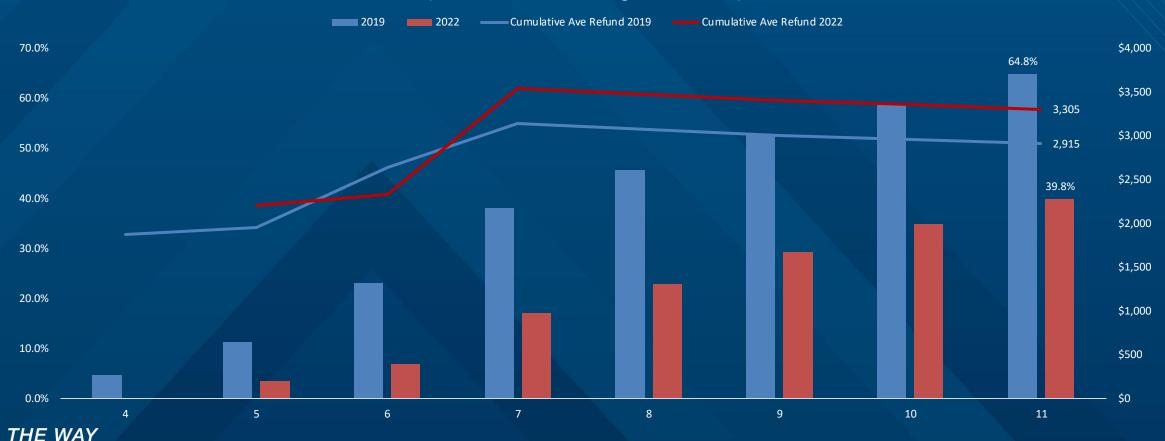
2022 and 2021 % Change vs. 2019 in Retail Sales by Week





TAX REFUNDS BEHIND NORMAL TIMING BUT \$ UP

Cumulative Refunds Issued and Ave Refund Amount by Week (week 11 was week ending Mar 18, 2022)



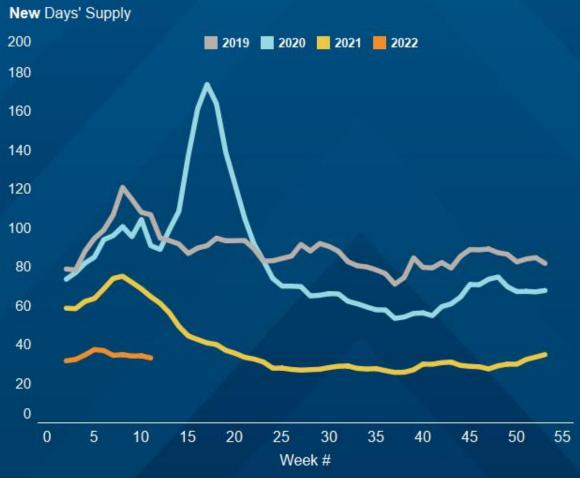
ZERO PERCENT FINANCING NOW UP SLIGHTLY





Source: Cox Automotive

SUPPLY STARTING TO TIGHTEN AGAIN



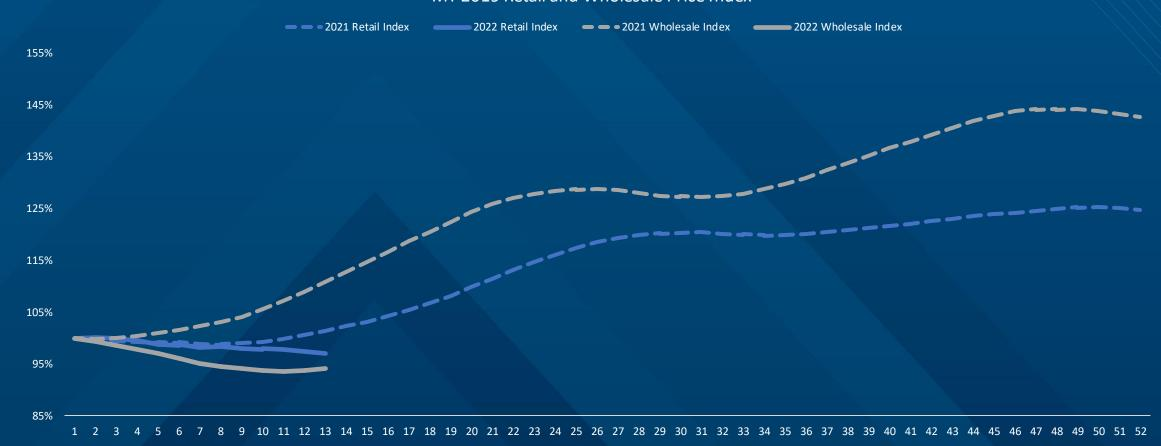




Source: vAuto

WHOLESALE USED PRICES INCREASING

MY 2019 Retail and Wholesale Price Index

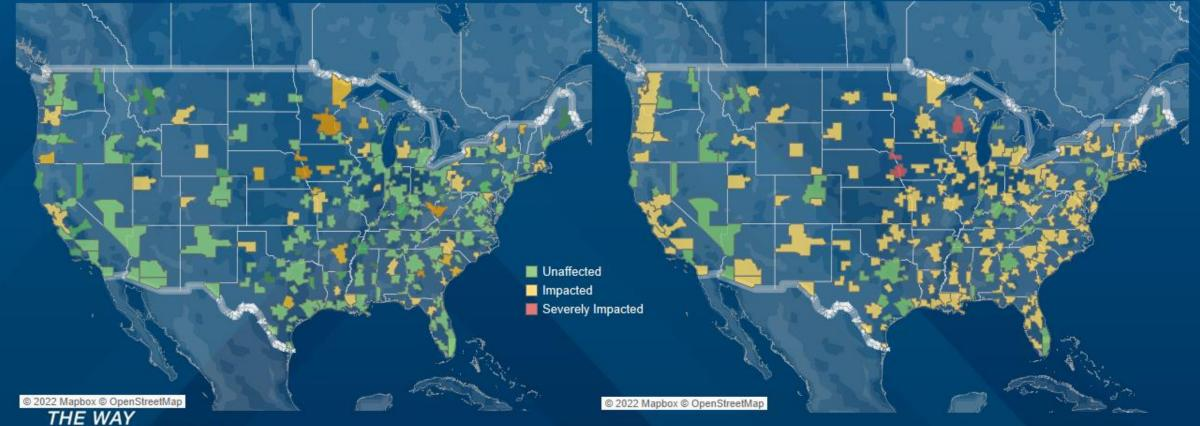




SALES IMPACT VARIES BY DMA AS EVIDENCED BY UNIQUE CREDIT APPS

March 29, 2021 (vs same-week 2019)

March 26, 2022



FORWARD

Driven by COX ALITOMOTIVE

Source: Cox Automotive

COX AUTOMOTIVE LEADING INDICATORS

- Shopping activity improving from February on Autotrader but down y/y on both Autotrader and Kelley Blue Book:
 - Trends were mixed over the last week
- Credit applications on Dealertrack stronger in March and stable w/w:
 - Unique applications on same-store basis last week were down 28% y/y with a stable trend
- Service trends on Xtime relative to last year declined last week:
 - Completed appointments last week were down 8% y/y



COX AUTOMOTIVE

















