

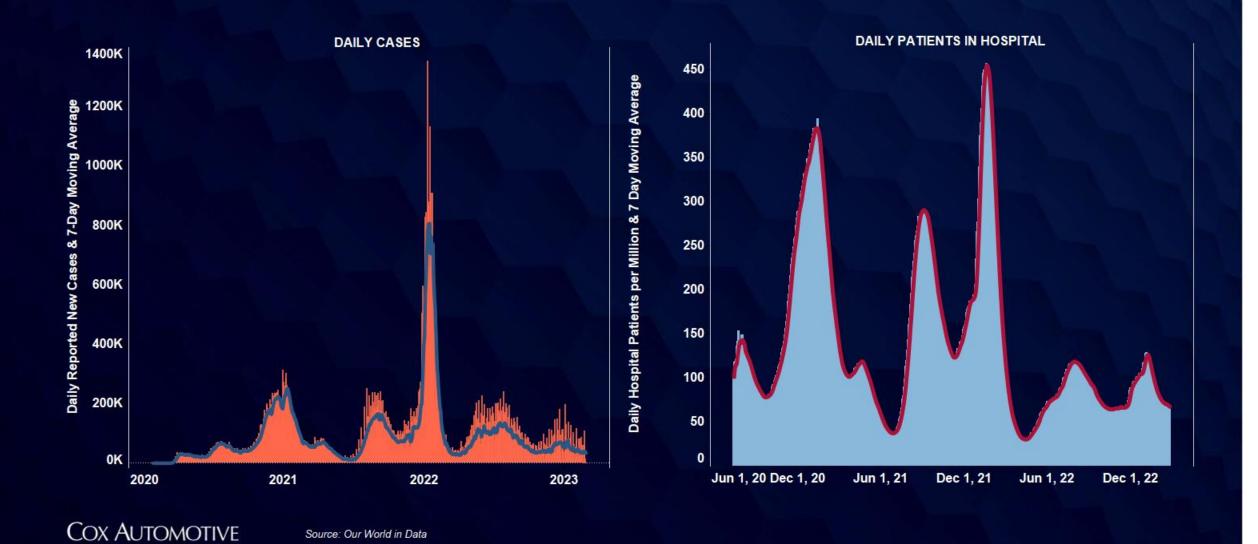
February 28, 2023

COX AUTOMOTIVE AUTO MARKET REPORT

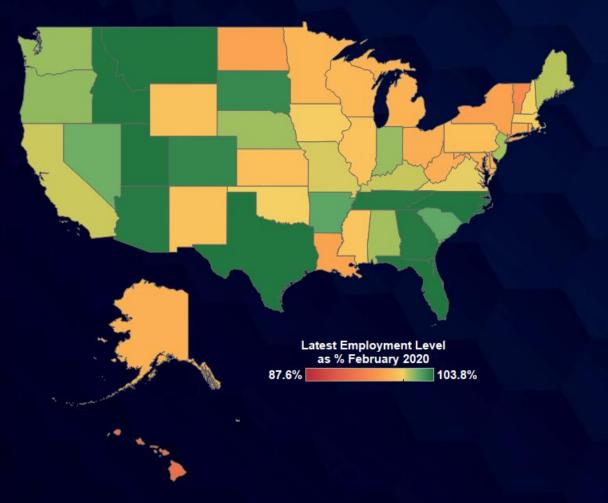
Translating Data and Trends into Actionable Insights

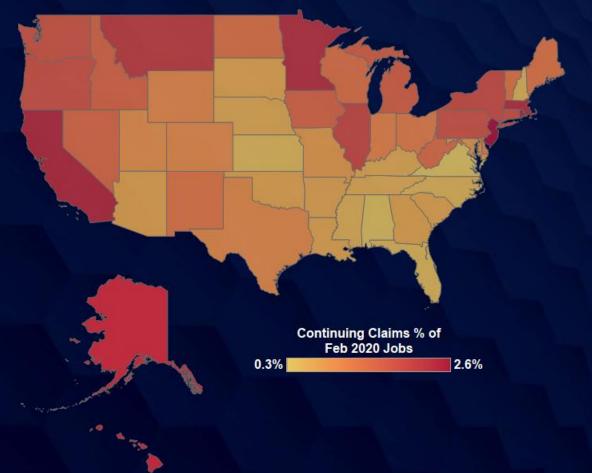
Daily Case and Hospitalization Trends

Source: Our World in Data



Continuing Claims at 1.65 Million Nationally





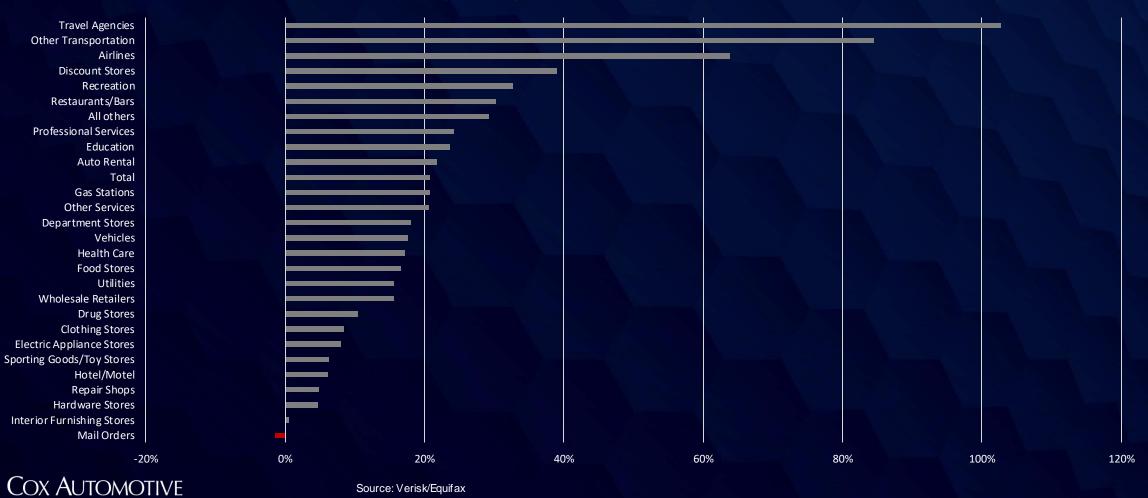
NOTE: Latest Employment Numbers for December 2022; Continuing Claims
Unemployment Data for Week Ending February 4

Consumer Spending Remains Strong

Total spending in early February was up 21% y/y with strength in travel and services

Source: Verisk/Equifax

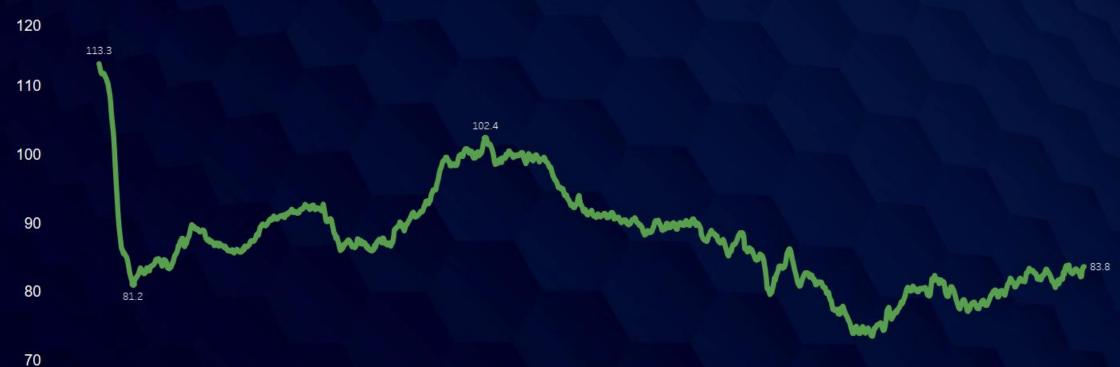




Consumer Sentiment Up in February

The Index of Consumer Sentiment declined 1.5% in January but is up 2.3% so far in February




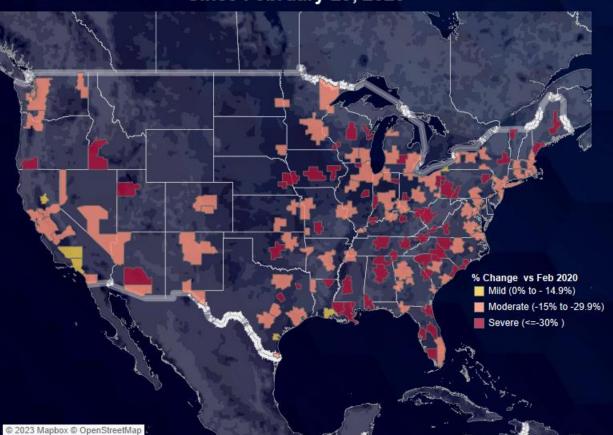




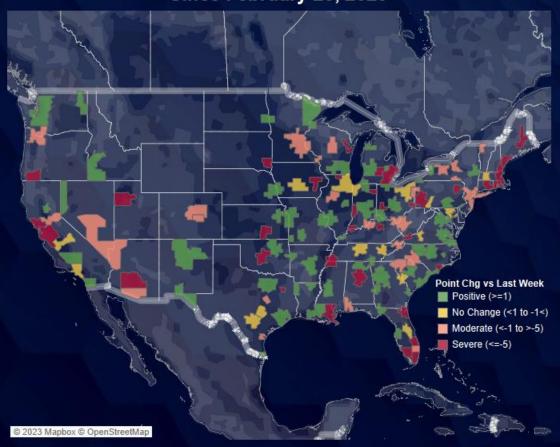
Apr 3, 23
- Apr 3, 23
- Feb 3, 23
- Feb 3, 23
- Dec 3, 22
- Nov 3, 22
- Oct 3, 22
- Aug 3, 22
- Jun 3, 22
- Jun 3, 22
- May 3, 22
- Apr 3, 22
- Apr 3, 22
- Aug 3, 21
- Dec 3, 21
- Apr 3, 20
- Apr 3, 21
- Apr 3, 20
- Apr 3, 21
- Apr 3, 20

Sentiment Shifts Across Markets





Since February 20, 2023



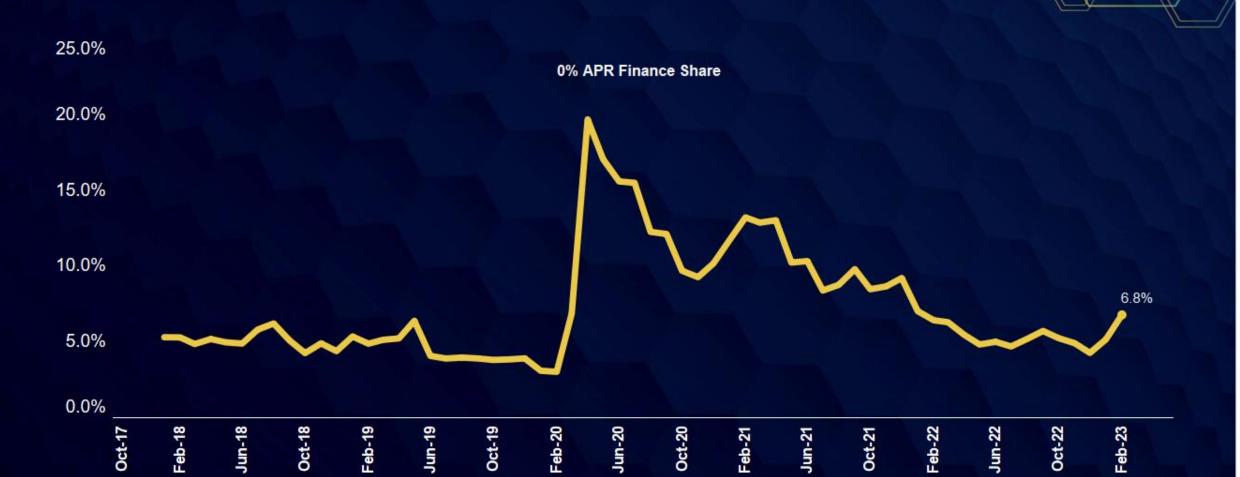
Retail Sales Estimates

Compared to last year, new sales last week were down 14%, and used sales were down 9%





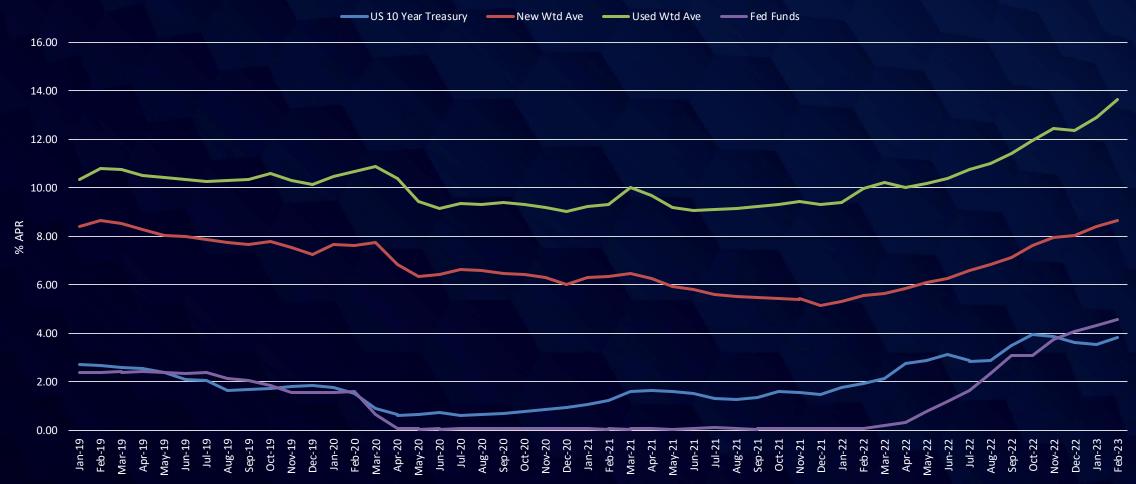




Auto Loan Rates Keep Moving Higher

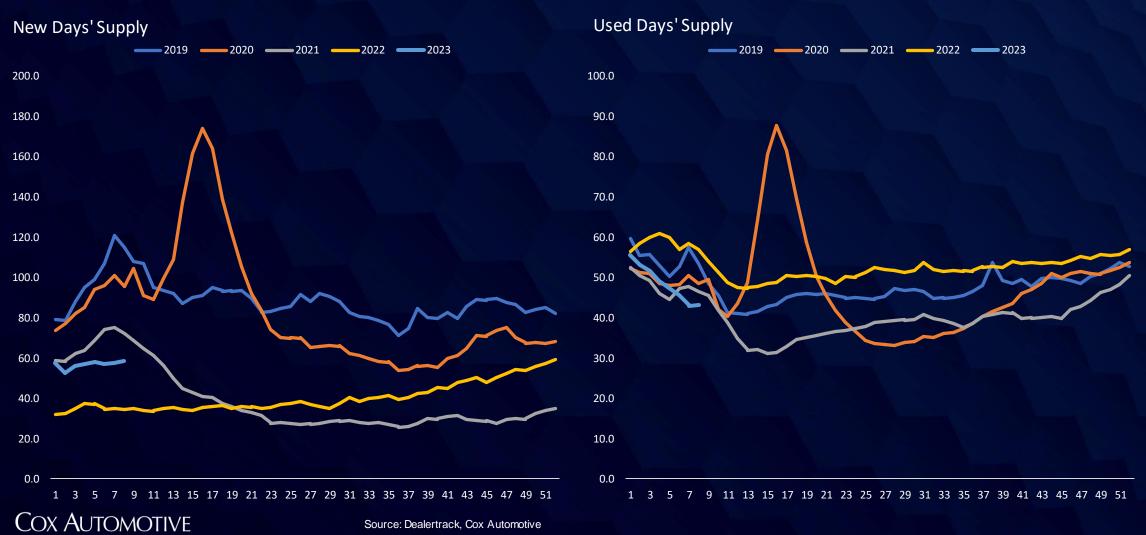
Auto loan rates keep moving higher with average new up to 8.67% and average used up to 13.65% in February

Fed Funds Rate, 10 Year, and Average Auto Loan Rates



Supply Tighter in Used to Start 2023

New supply up 23 days y/y and up 1 day from Jan; used supply down 15 days y/y and down 4 days from Jan



Used Prices Moving in Different Directions So Far in 2023

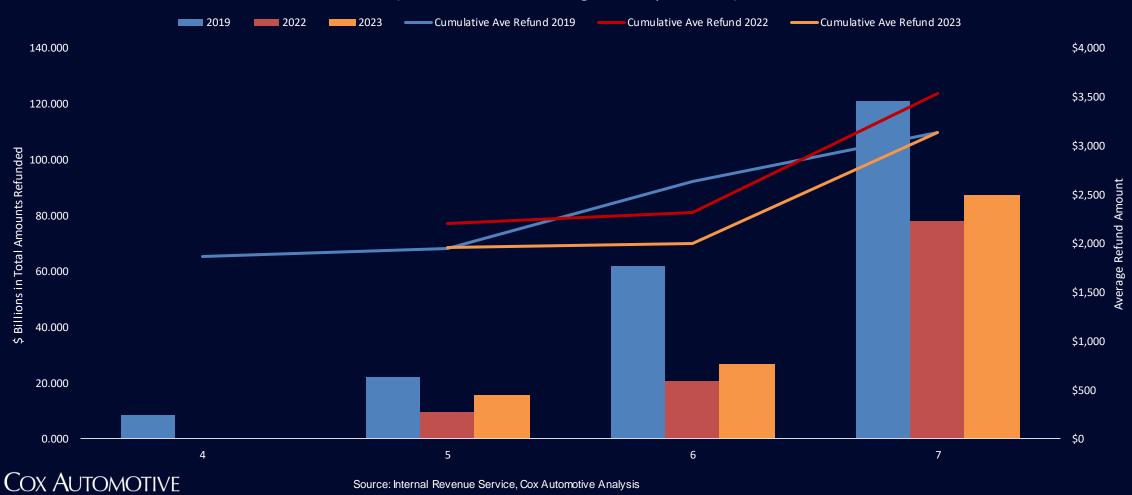
The average MY 2020 wholesale price increased 0.5% last week while the average retail price declined 0.1%



Tax Refunds Flowing Faster Than Last Year


Tax refunds are 12% ahead of last year, but the average refund is down 11%

Cumulative Refunds Issued and Ave Refund Amount by Week (week 7 was week ending February 17, 2023)



Cox Automotive Leading Indicators

- Leads are down y/y for February on both Autotrader and Kelley Blue Book, but
 - Traffic and leads are up for the month compared to January on both sites
- Credit applications on Dealertrack were up 6% y/y last week:
 - Unique applications on same-store basis saw improving trend w/w
- Service trends on Xtime relative to last year declined last week:
 - Completed appointments last week were down 5% y/y



COX AUTOMOTIVE



DEALER.COM

Dealertrack dealer

COX AUTOMOTIVE











VinSolutions

xoxtime